Dynamic Arrangements

Peter Neumann

Crafting stirring moments that capture and engage





Worship Team Expedition





Foundations

One of them, an expert in the law, tested him with this question: "Teacher, which is the greatest commandment in the Law?"

³⁷ Jesus replied: "Love the Lord your God with all your heart and with all your soul and with all your mind." ³⁸ This is the first and greatest commandment. ³⁹ And the second is like it: Love your neighbor as yourself." ⁴⁰ All the Law and the Prophets hang on these two commandments."

Matthew 22:35-40

Foundations

One of them, an expert in the law, tested him with this question:³⁶ "Teacher, which is the greatest commandment in the Law?"

³⁷ Jesus replied: "Love the Lord your God with all your heart and with all your soul and with all your mind." ³⁸ This is the first and greatest commandment. ³⁹ And the second is like it: Love your neighbor as yourself. ⁴⁰ All the Law and the Prophets hang on these two commandments."

Matthew 22:35-40

Foundations

One of them, an expert in the law, tested him with this question:³⁶ "Teacher, which is the greatest commandment in the Law?"

³⁷ Jesus replied: "Love the Lord your God with all your heart and with all your soul and with all your mind." ³⁸ This is the first and greatest commandment. ³⁹ And the second is like it: Love your neighbor as yourself." ⁴⁰ All the Law and the Prophets hang on these two commandments."

Matthew 22:35-40

Heart: passion, emotion

Heart: passion, emotion

Soul: what lives forever

Heart: passion, emotion

Soul: what lives forever

Mind/Strength: intellect, skill, work

Heart: passion, emotion

Soul: what lives forever

Mind/Strength: intellect, skill, work

Neighbor: those around you

Scriptures that encourage corporate worship:

- Praise the LORD.
 - Praise God in his sanctuary; praise him in his mighty heavens.
- ² Praise him for his acts of power; praise him for his surpassing greatness.
- ³ Praise him with the sounding of the trumpet, praise him with the harp and lyre,
- ⁴ praise him with timbrel and dancing, praise him with the strings and pipe,
- ⁵ praise him with the clash of cymbals, praise him with resounding cymbals.
- ⁶ Let everything that has breath praise the LORD. Praise the LORD.

Scriptures that encourage corporate worship:

- Sing joyfully to the LORD, you righteous; it is fitting for the upright to praise him.
- ² Praise the LORD with the harp; make music to him on the ten-stringed lyre.
- ³ Sing to him a new song; play skillfully, and shout for joy

-Psalm 33:1-3

Dynamic

(Engaging, connected)

Dynamic

(Engaging, connected)

Dynamic

(Moving, taking people somewhere)



•Plan set lists for the <u>congregation</u> (not just the musicians).

Theme: fit the moment

Theme: fit the moment

Tempo: consistent during song, variety between songs

Theme: fit the moment

Tempo: consistent during song, variety between songs

Key: variety, keep it between the C's

Theme: fit the moment

Tempo: consistent during song, variety between songs

Key: variety, keep it between the C's

Horizontal/Vertical: progression

Theme: fit the moment

Tempo: consistent during song, variety between songs

Key: variety, keep it between the C's

Horizontal/Vertical: progression

Theme: fit the moment

Tempo: consistent during song, variety between songs

Key: variety, keep it between the C's

Horizontal/Vertical: progression



Theme: fit the moment

Tempo: consistent during song, variety between songs

Key: variety, keep it between the C's

Horizontal/Vertical: progression





Theme: fit the moment

Tempo: consistent during song, variety between songs

Key: variety, keep it between the C's

Horizontal/Vertical: progression

- New
- •Gold
- Tired


•Plan set lists for the <u>congregation</u> (not just the musicians).

- •Plan set lists for the <u>congregation</u> (not just the musicians).
- •Listen: your <u>ears</u> are your most important musical instrument.

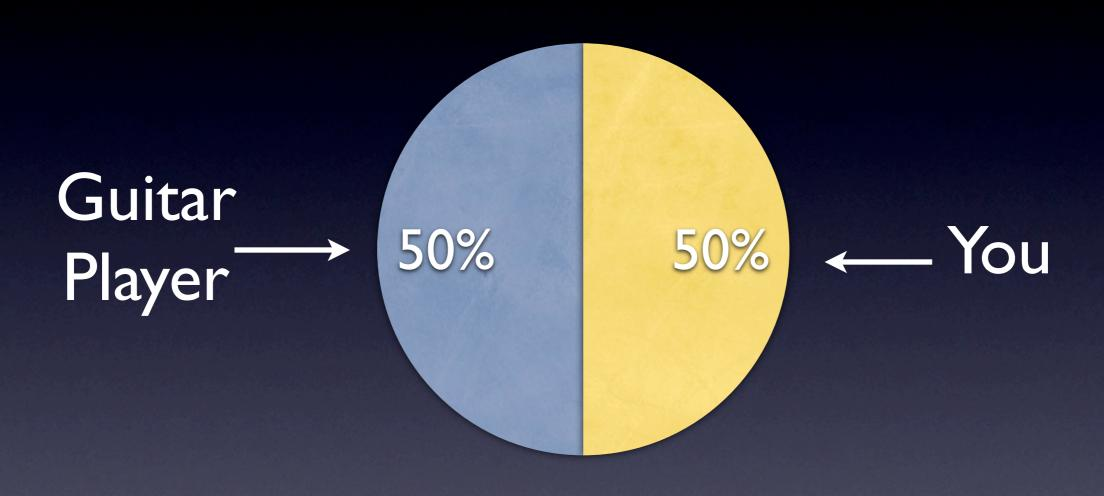
- •Plan set lists for the <u>congregation</u> (not just the musicians).
- •Listen: your <u>ears</u> are your most important musical instrument.
- •3 T's: in Tune, on Time, good Tone

- •Plan set lists for the <u>congregation</u> (not just the musicians).
- •Listen: your <u>ears</u> are your most important musical instrument.
- •3 T's: in Tune, on Time, good Tone
- 100 % Rule

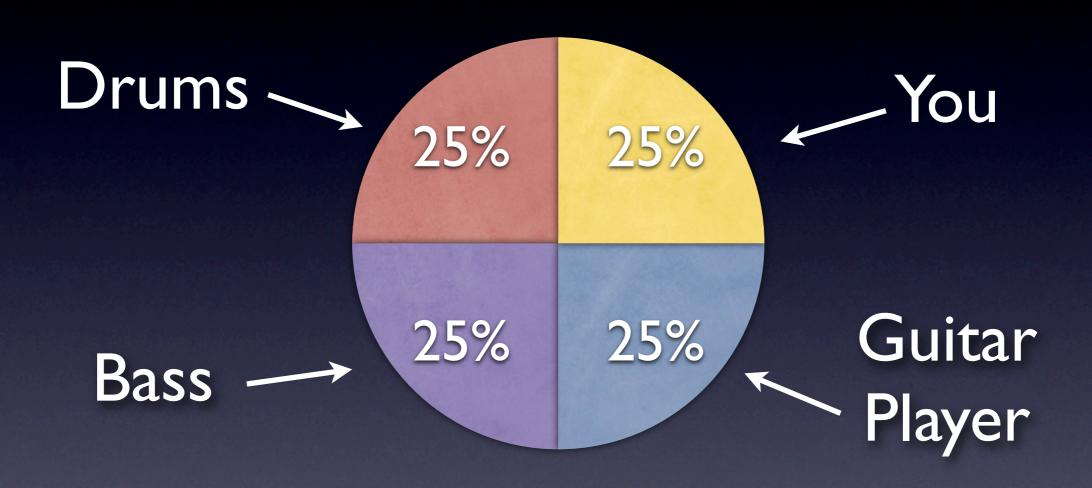
100 % Rule



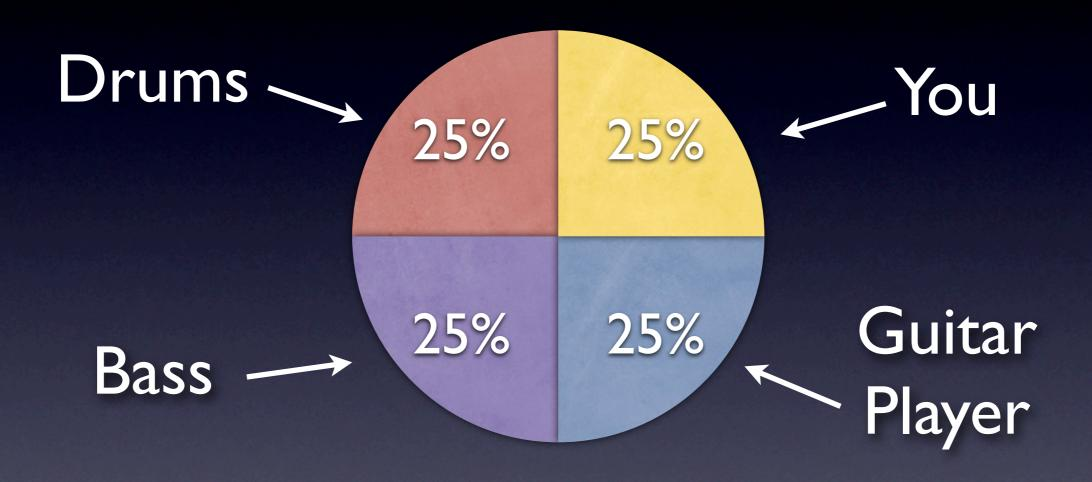
100 % Rule



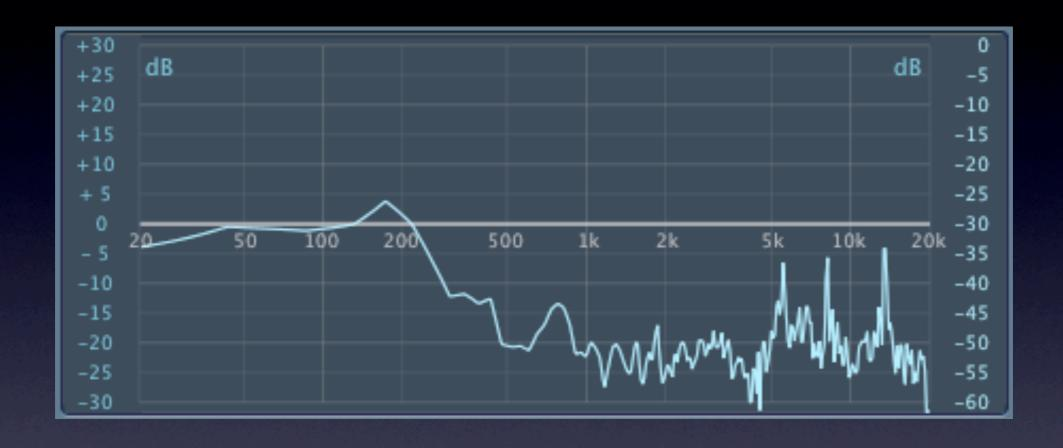
100 % Rule

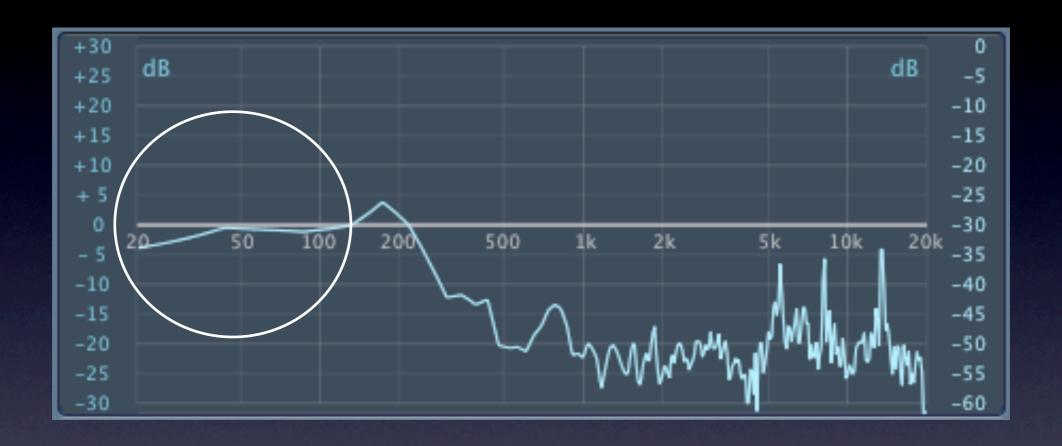


100 % Rule



Own YOUR space- not someone else's

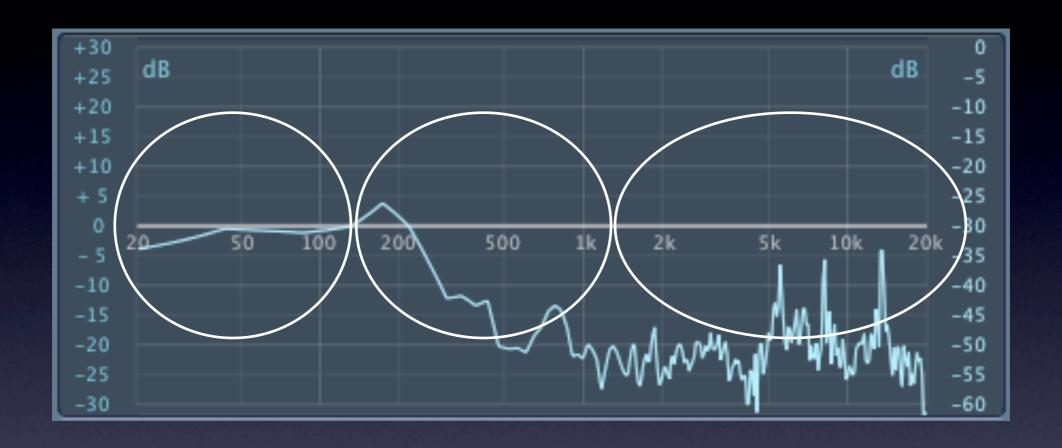




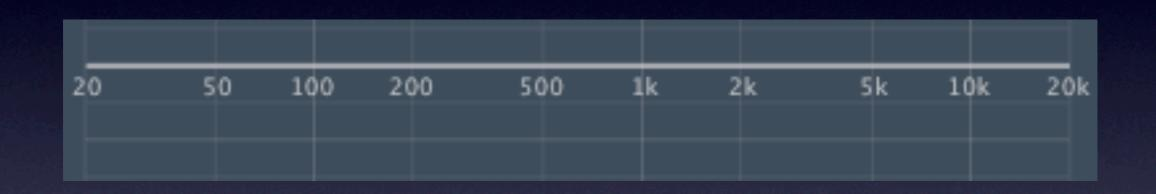
Lows





Lows Mids



Lows Mids Highs





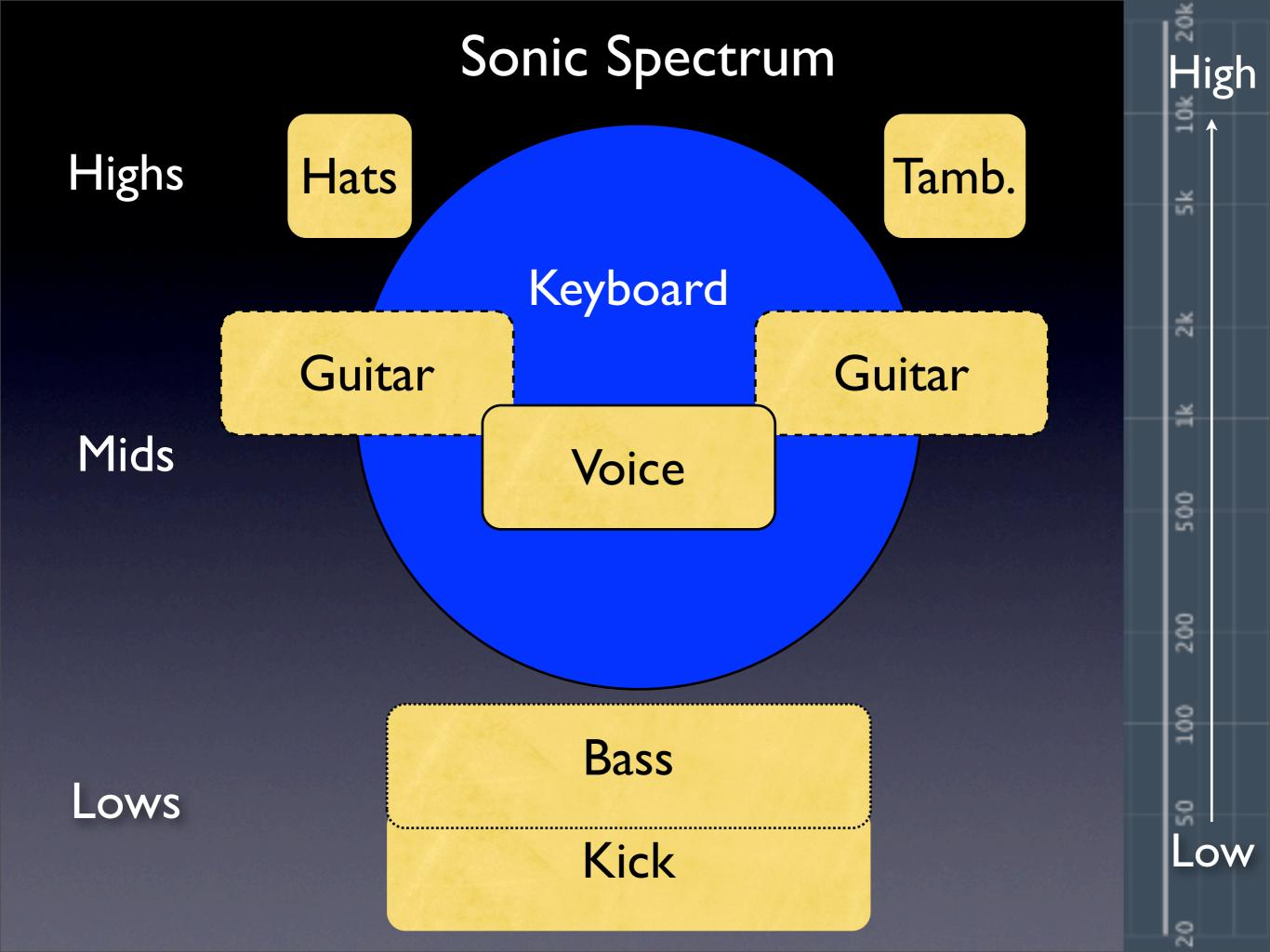


ĕ High ĕ 쑭 500 200 100 Low

Lows

Kick

ă High ă Sonic Spectrum Keyboard 쑭 Guitar Guitar Mids Voice 500 200 100 Bass Lows l l Low Kick



Relational

•Listen: your <u>ears</u> are your most important musical instrument.

•3 T's: in <u>Tune</u>, on <u>Time</u>, good <u>Tone</u>

• 100 % Rule

Relational

- •Listen: your <u>ears</u> are your most important musical instrument.
- •3 T's: in <u>Tune</u>, on <u>Time</u>, good <u>Tone</u>
- 100 % Rule
- Dynamics make music matter.


 Become an arranger.

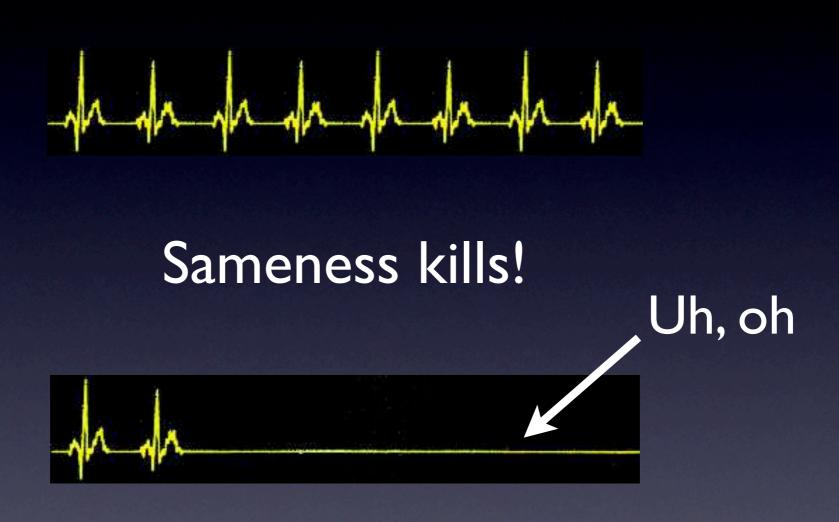
 Change something every 4-8 bars.











Don't be a victim.



Moment

Moment

Transition

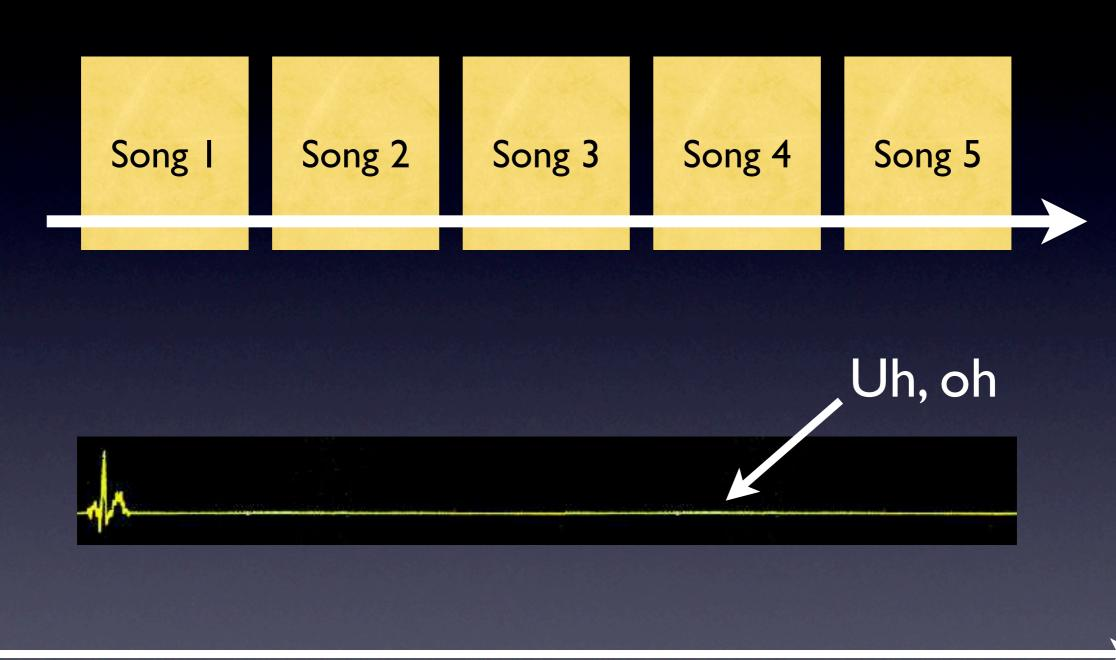
Moment

Transition

Moment

(distinct from previous moment)

Song I Song 2 Song 3 Song 4 Song 5



Time





Verse Chorus Verse Chorus Bridge Chorus

Verse Chorus Chorus Bridge Chorus

Moment

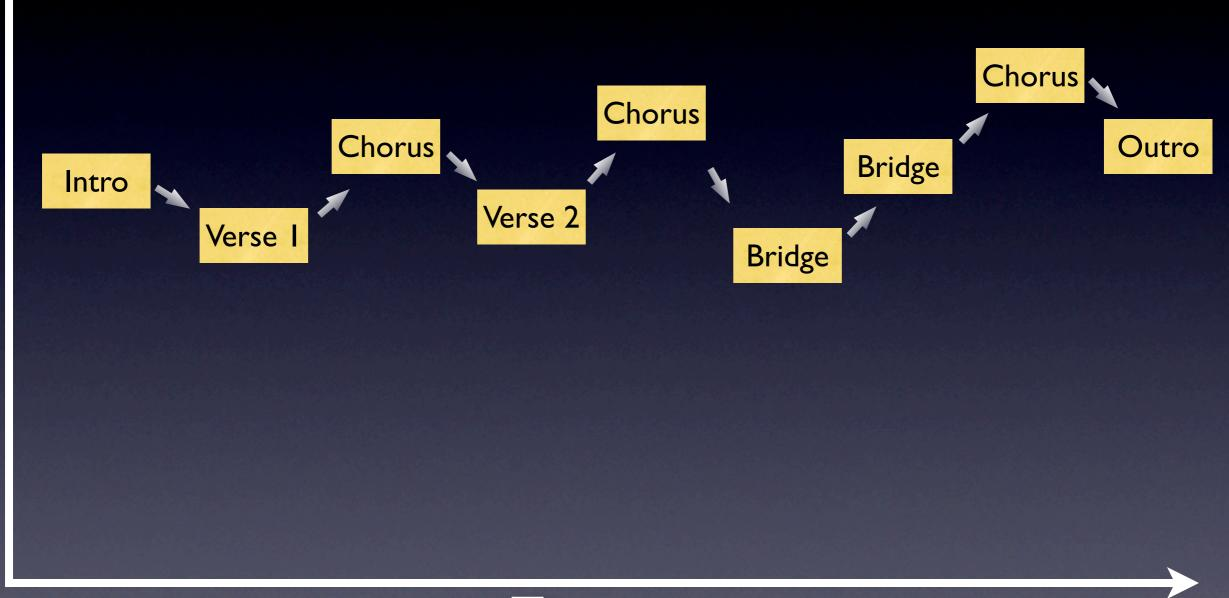
Moment

Moment

Transition

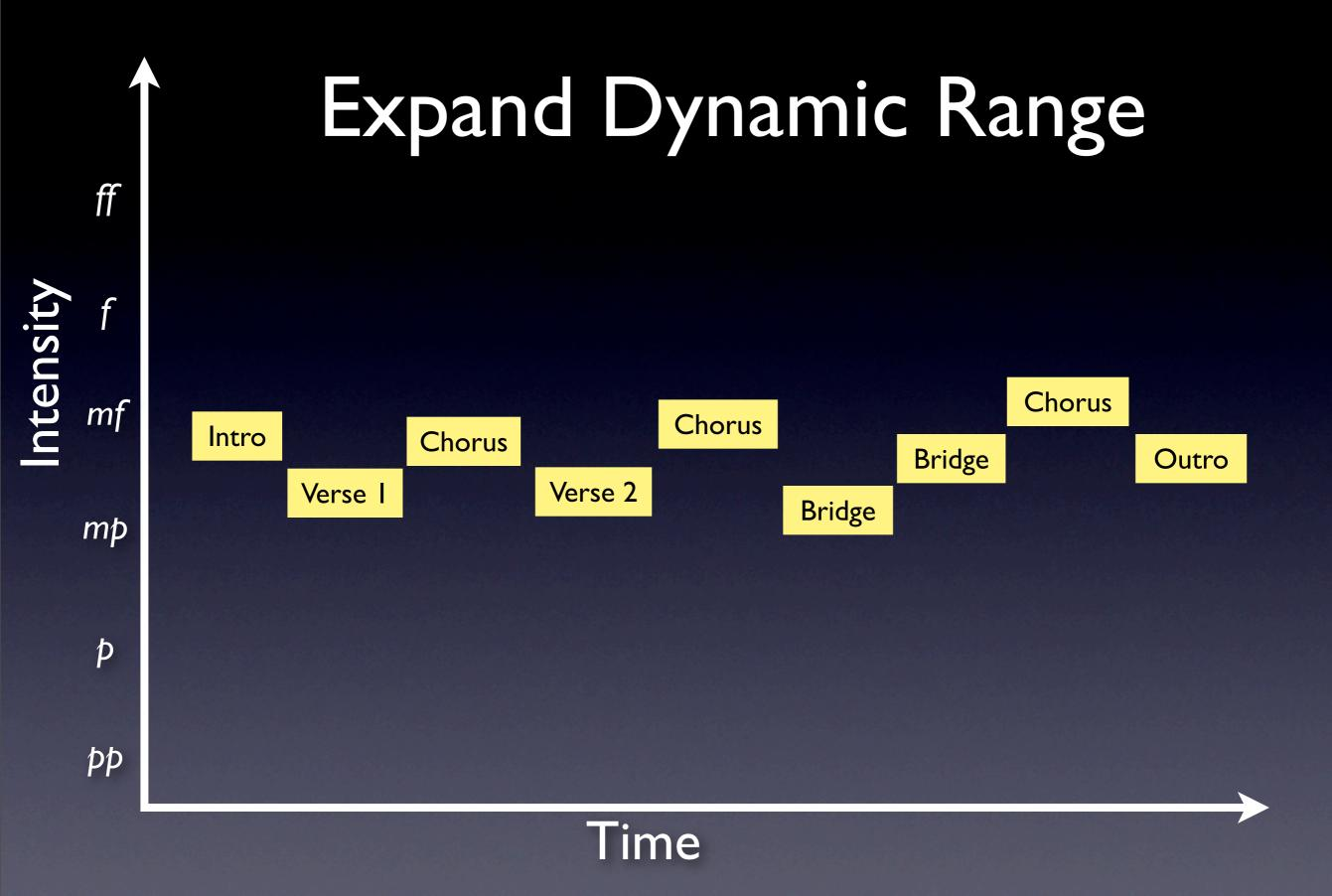
Moment

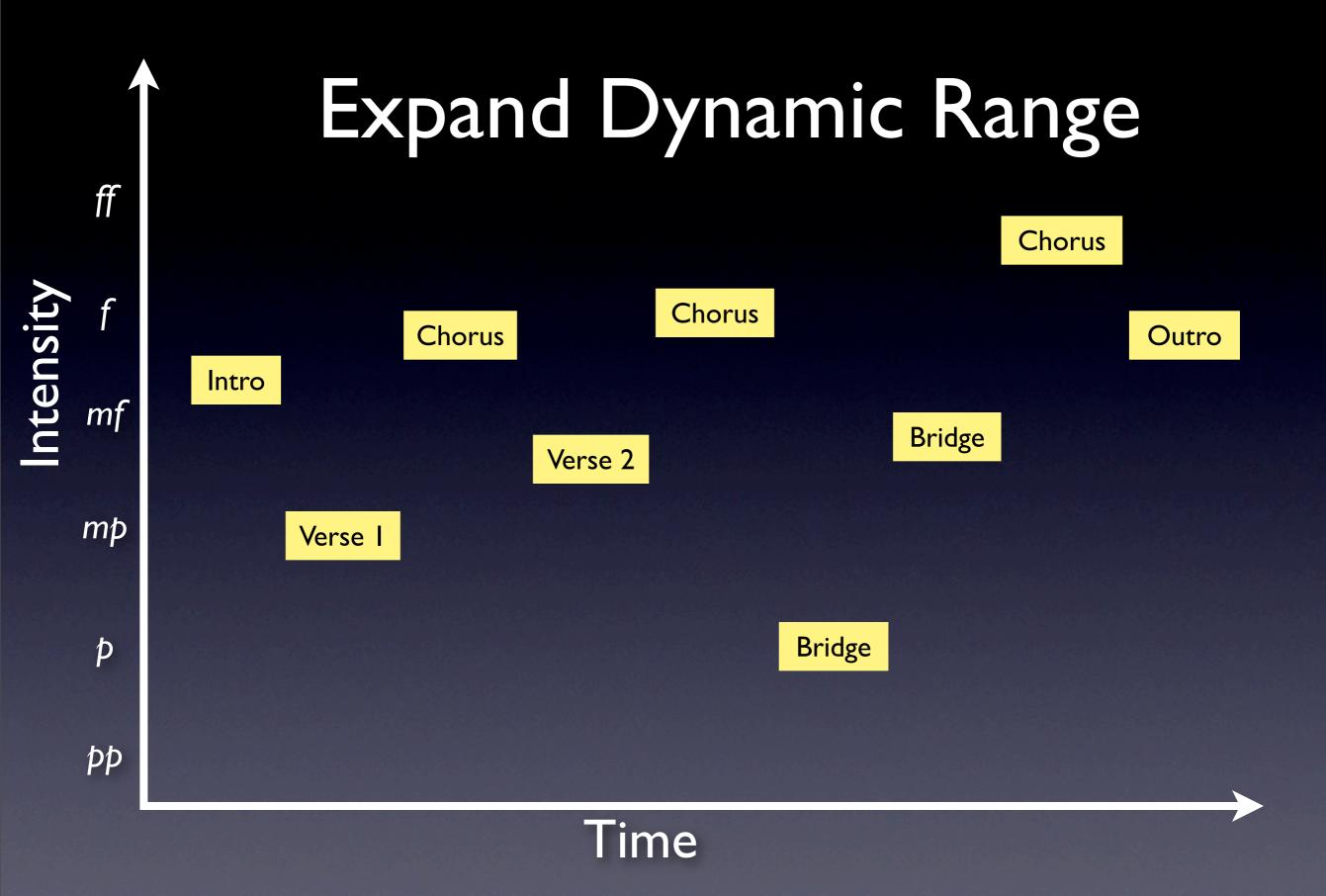
(distinct from previous moment)

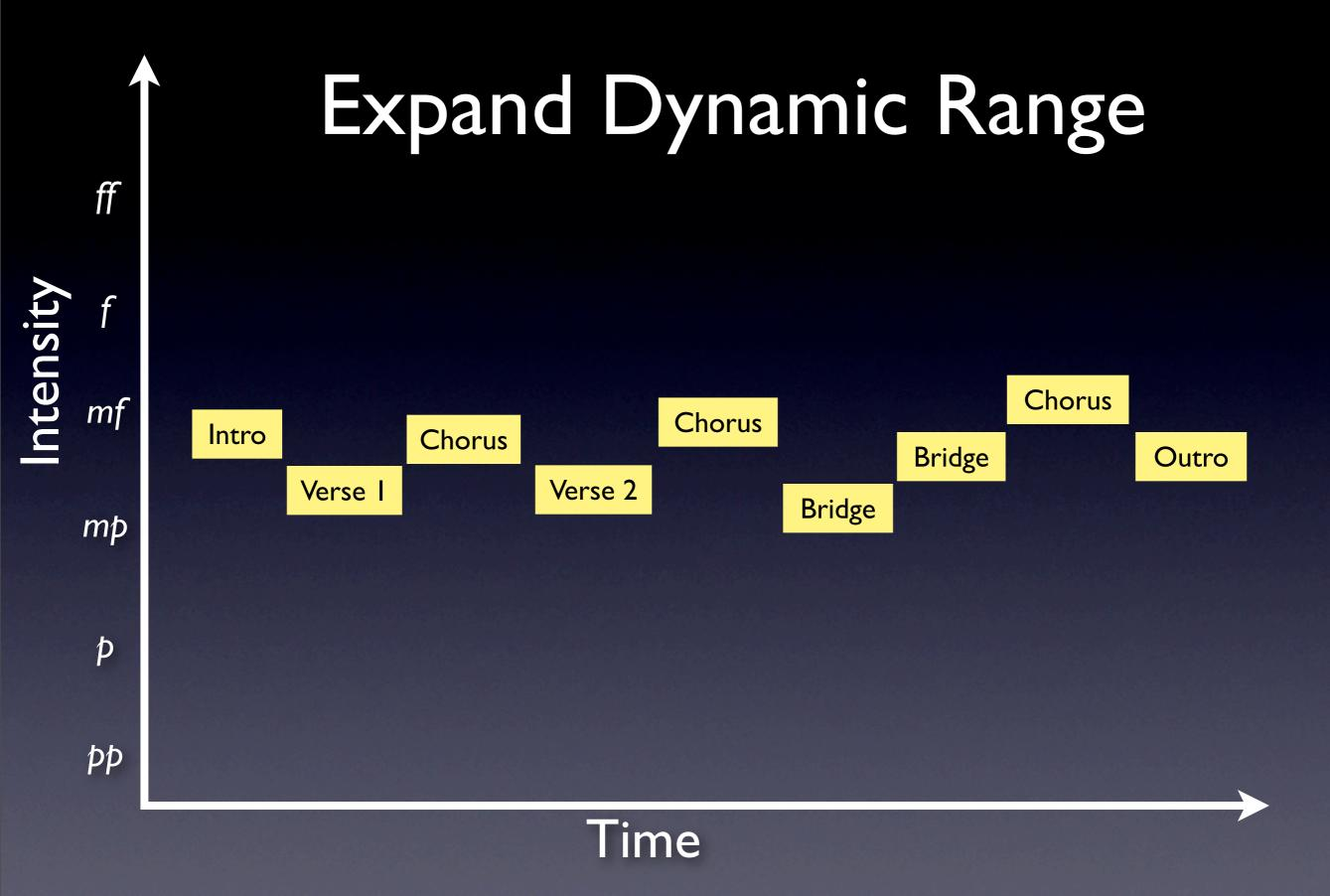


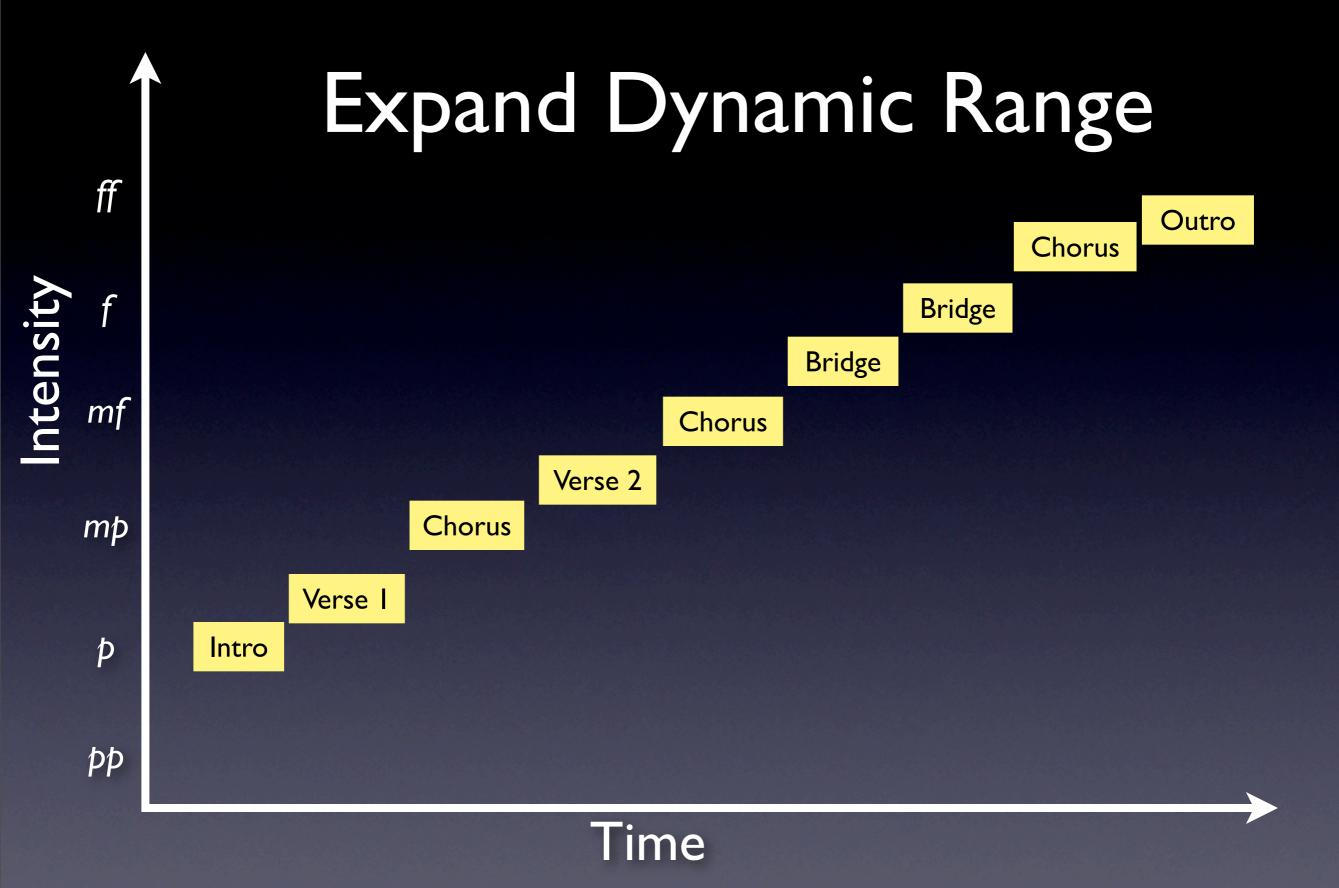
Expand Dynamic Range

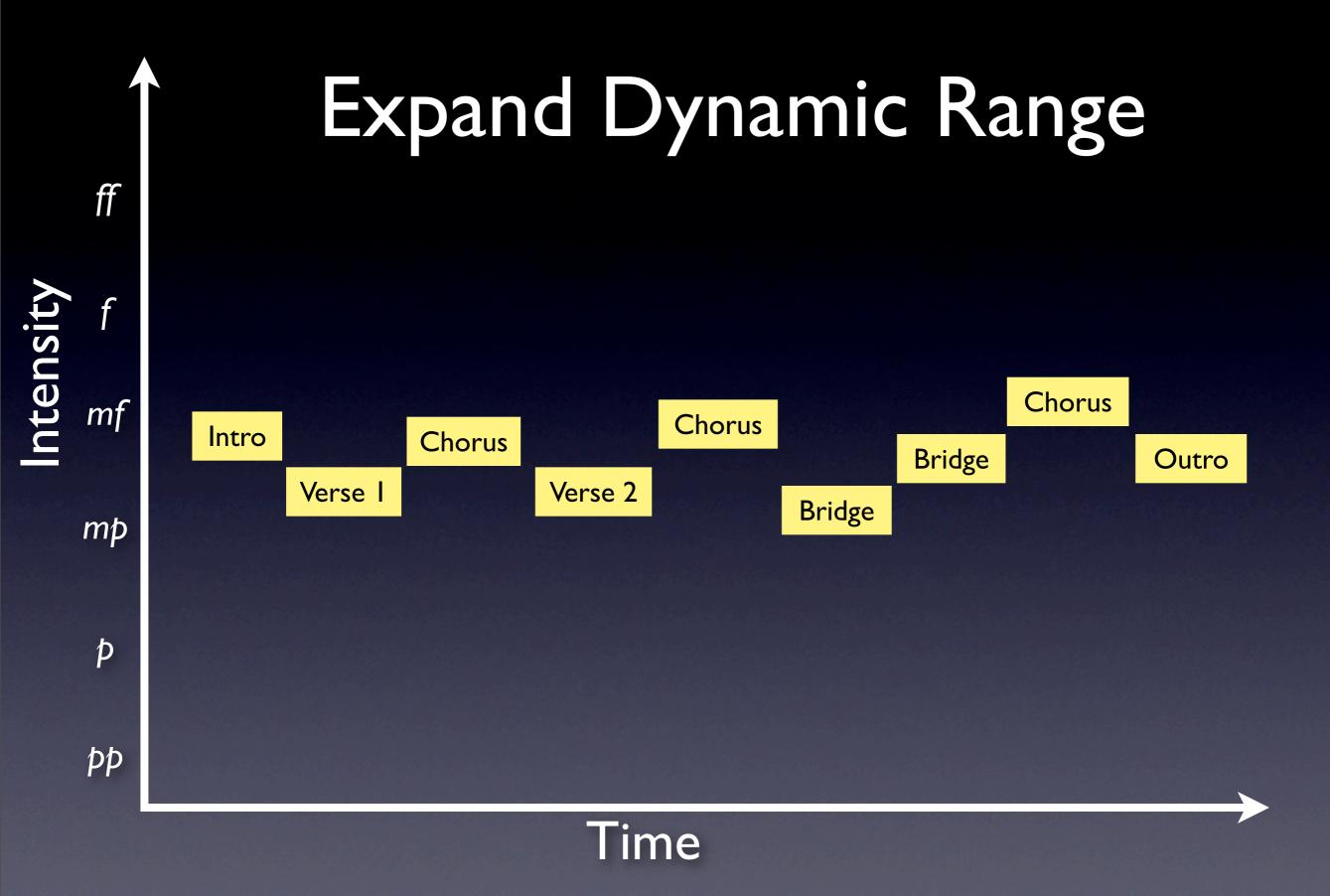


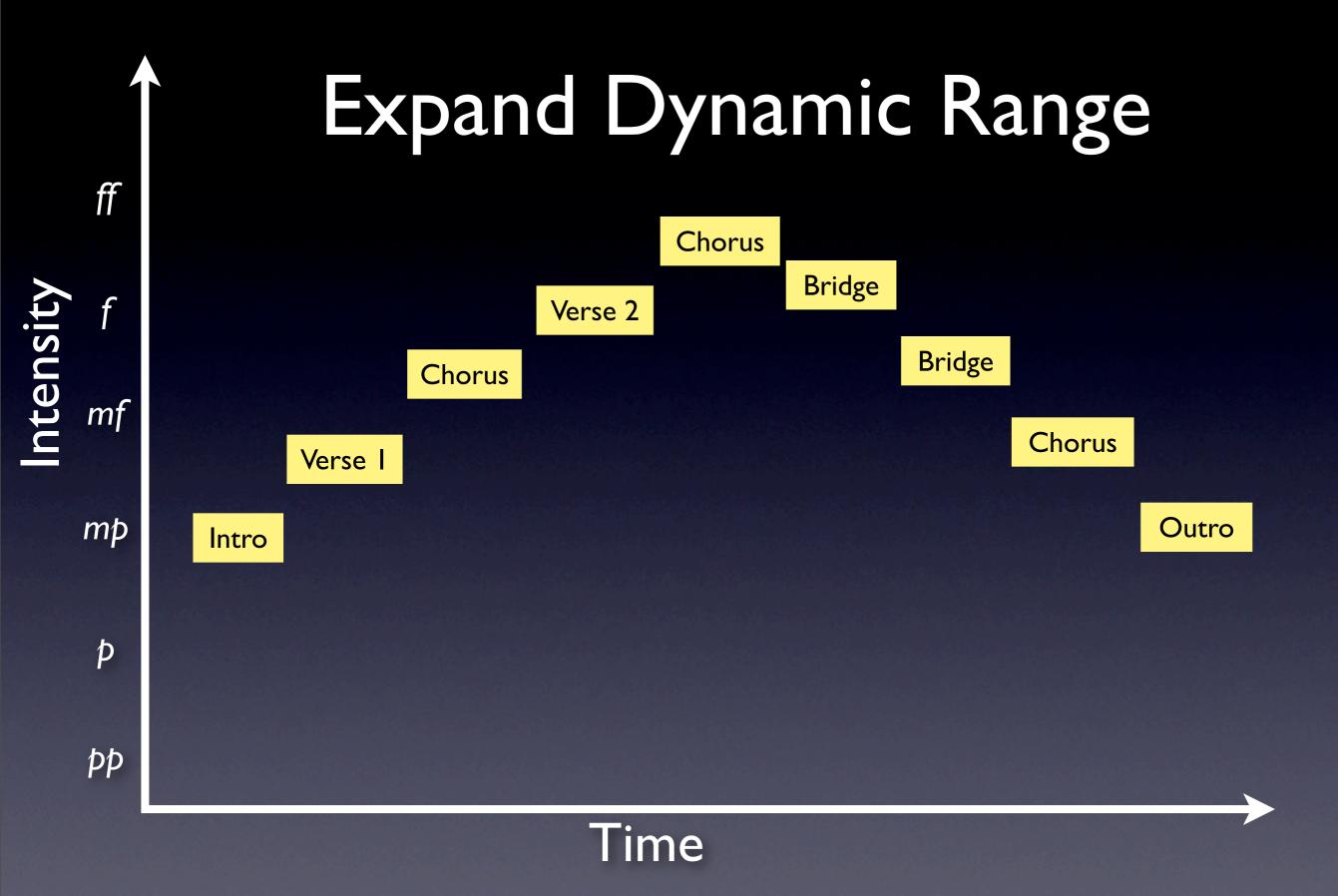


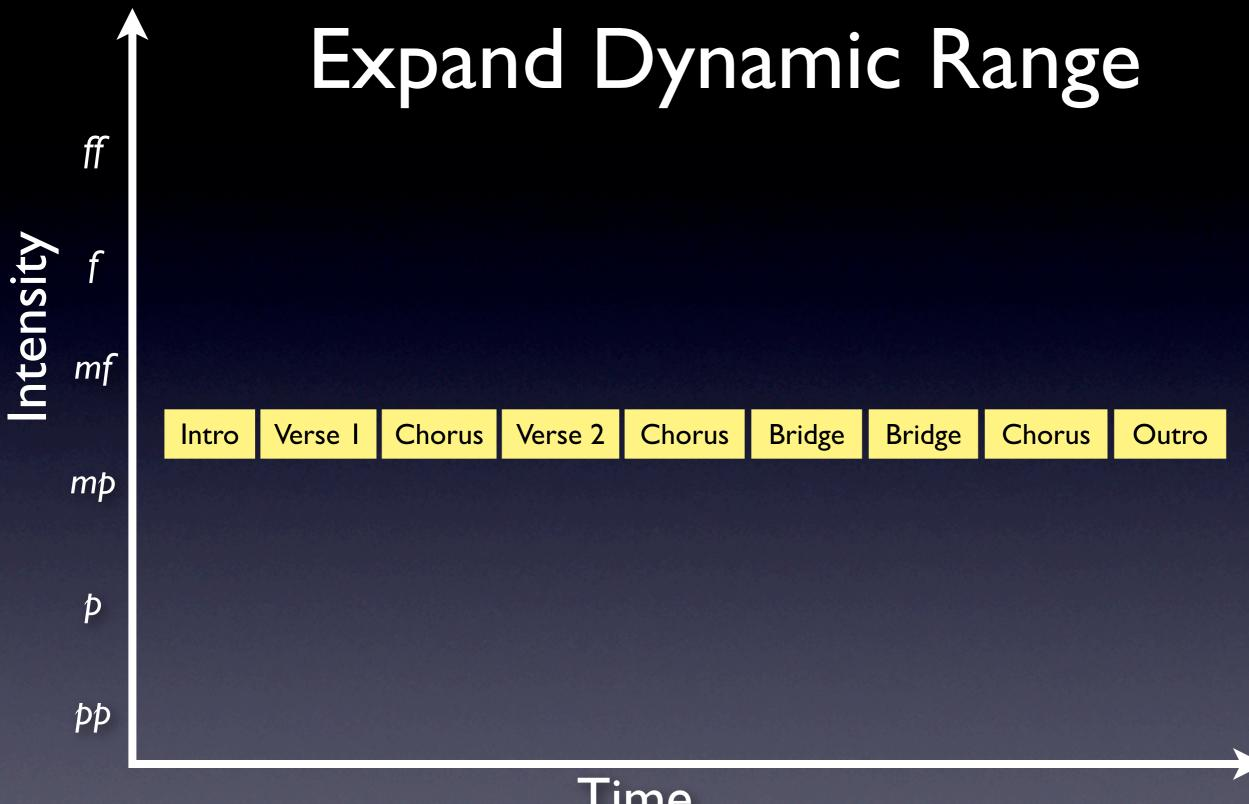




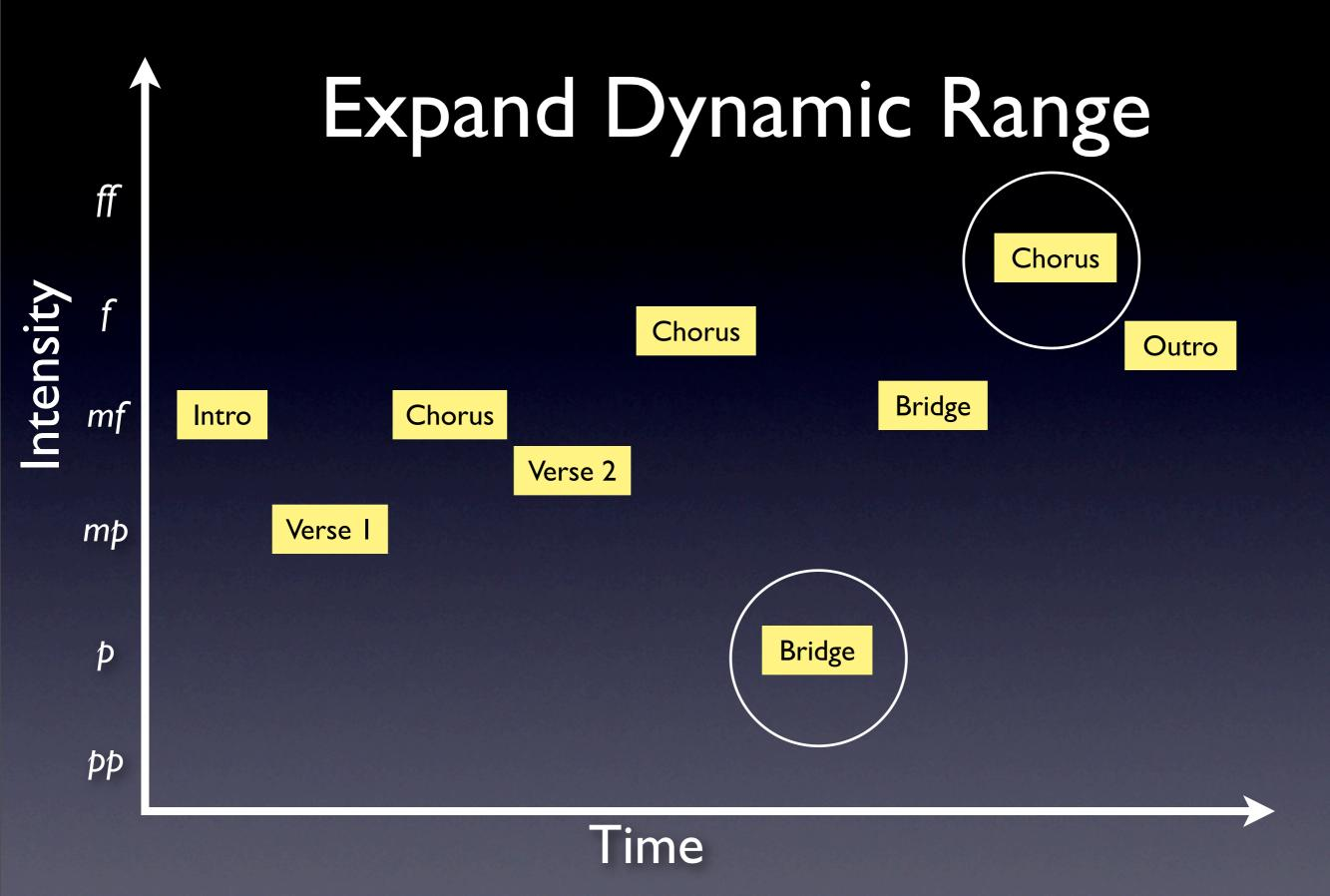








Time



Lead Line

Partial

Lead Line

Partial

Lead Line

Partial

Lead Line

Partial

Half Time

Sustain

Lead Line

Partial

Half Time

Sustain

Pulse

Lead Line

Partial

Half Time

Sustain

Pulse

Lead Line

Partial

Half Time

Sustain

Pulse

Build

Build

Build

Build

Build

Build

Build

Build

Build

Full Out

Fall Away

Breakdown

Voices Only

Build

Full Out

Fall Away

Breakdown

Voices Only

Build

Full Out

Fall Away

Breakdown

Voices Only

Hits

Hits

Hits

Hits

Hits

Hits

Stops

Hits

Stops

Hits

Stops

Hits

Stops

Hits

Stops

Hits

Stops

Fills

Short Build

Stair Step

Hits

Stops

Fills

Short Build

Stair Step

Hits


Stops

Fills

Short Build

Stair Step

Song Layout



Time

Early in set Later

in set

Early Trash Can / Cadenza in set

Early in set

Trash Can / Cadenza

Hard Transition

Early in set

Trash Can / Cadenza

Hard Transition

Setup / Pad / Hats (thought, lyric, scripture)

Early in set

Trash Can / Cadenza

Hard Transition

Setup / Pad / Hats (thought, lyric, scripture)

Early in set

Trash Can / Cadenza

Hard Transition

Setup / Pad / Hats (thought, lyric, scripture)

1 The key you are headed TO!

Early in set

Trash Can / Cadenza

Hard Transition

Setup / Pad / Hats (thought, lyric, scripture)

1 The key you

C are headed TO!

Early in set

Trash Can / Cadenza

Hard Transition

Setup / Pad / Hats (thought, lyric, scripture)

1 The key you F/G C are headed TO!

Early in set

Trash Can / Cadenza

Hard Transition

Setup / Pad / Hats (thought, lyric, scripture)

1 The key you F/G C are headed TO!

Later in set

Key Phrase / Section



Worship Team Expedition



Contact Info:

Peter Neumann

www.NeumannMusic.com

PeterNeumannMusic@gmail.com